### Richard Montgomery Elementary School #5 Boundary Advisory Committee Meeting 5

May 3, 2017

www.montgomeryschoolsmd.org/departments/planning/rmes.aspx





### **Committee Schedule**

All meetings will be held from 7:00 p.m. to 9:00 p.m. at College Gardens ES

- Feb 28 First Community-wide meeting to present process and timeline
- 1Mar 15Committee charge, overview of process, timeline, review of zones to build<br/>options, development of criteria to evaluate options
- 2 Mar 23 Staff presents first set of options
- 3 Apr 5 Feedback on first set of options
- 4 Apr 25 If needed, staff presents a second set of options.
- 5 May 3 Feedback on second set of options and draft committee report.
  - May 9 Second Community-wide meeting to present options and get feedback.
- 6 May 17 Committee members submit option evaluations and schools submit position papers (If needed)

www.montgomeryschoolsmd.org/departments/planning/rmes.aspx



# Agenda

- Review feedback from meeting 4.
- Review follow up materials.
- Review Option 8.
- Discuss feedback on Options 5-8.
- Committee Member Evaluation Form
- PTA Position Paper
- Discuss next steps and fill out feedback forms.
- Address questions and comments from observers.



## **Ground Rules**

- 1. Be true to the charge
- 2. Share openly
- 3. Participate enthusiastically
- 4. Give and receive constructive feedback
- 5. Appreciate everyone's ideas
- 6. Suspend judgment
- 7. Limit discussions to the topic
- 8. Do homework and be prepared
- 9. Abide by decisions made by the facilitators
- 10. Turn off cell phones, set to vibrate, or answer on first ring
- 11. Start and end meetings on time
- 12. Step up, step back.



# Meeting 4 Feedback

#### This session was most helpful at:

- Sharing additional options that addressed concerns about how the previous options addressed the criteria
- Identifying and explaining new options
- Explaining new options
- New options were presented
- Presenting more examples and showing FARMS rates with and without CI influence
- Discussing new options and programs
- Appreciate CI moving to the new school



#### This session was least helpful at:

- Addressing committee concerns about FARMs and ESOL rates \*
- Addressing concerns with socioeconomic diversity for all schools while taking utilization into account.
- Addressing the criteria for overcapacity because we don't have a shell. With the new school almost all existing schools are over capacity.

#### **Suggestions for future sessions:**

• Providing enough note cards for observers



# Follow Ups Requested by Committee



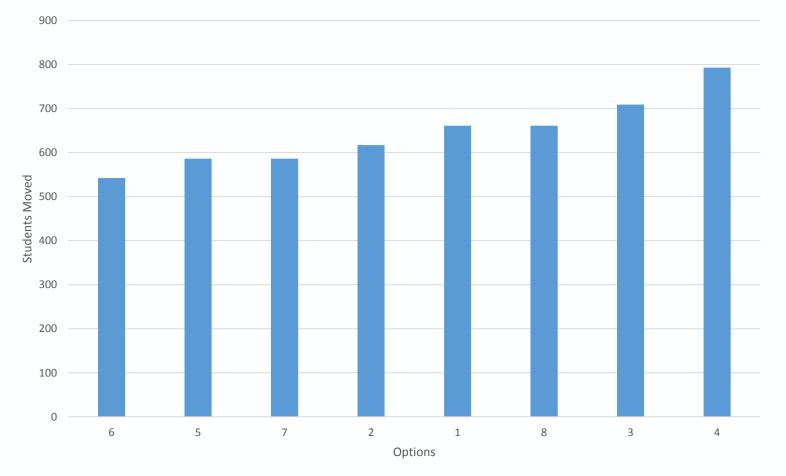
### **FARM Rate without CI**

| Option | Proposed Chinese Immersion Location | FARM  | FARM w/o Cl |
|--------|-------------------------------------|-------|-------------|
| 1      | Richard Montgomery Cluster ES #5    | 29.7% | 37.0%       |
| 2      | Richard Montgomery Cluster ES #5    | 29.9% | 38.0%       |
| 3      | Twinbrook Elementary School         | 46.0% | 57.9%       |
| 4      | Beall Elementary School             | 24.2% | 29.9%       |
| 5      | Richard Montgomery Cluster ES #5    | 29.7% | 37.0%       |
| 6      | Richard Montgomery Cluster ES #5    | 29.9% | 38.0%       |
| 7      | Richard Montgomery Cluster ES #5    | 22.9% | 28.1%       |
| 8      | Richard Montgomery Cluster ES #5    | 22.9% | 28.1%       |



### **Movement by Option**

Movement





### **Updated Travel Time Summary**

| Option | Zone | Current Bus<br>Time | Proposed Bus<br>Time | Optio |
|--------|------|---------------------|----------------------|-------|
| 1      | B7   | 9                   | 12                   | 5     |
| 1      | RP6  | 7                   | 5                    | 5     |
| 1      | Т3   | 12                  | 11                   | 5     |
| 1      | CG3  | 6                   | 6                    | 5     |
| 2      | B3   | 9                   | 5                    | 6     |
| 2      | B7   | 9                   | 12                   | 6     |
| 2      | RP6  | 7                   | 5                    | 6     |
| 2      | CG3  | 6                   | 6                    | 7     |
| 3      | B7   | 9                   | 12                   | 7     |
| 3      | RP6  | 7                   | 5                    | 7     |
| 3      | T2   | 5                   | 10                   | 7     |
| 3      | T2   | 9                   | 14                   | 8     |
| 3      | CG3  | 6                   | 6                    | 8     |
| 4      | B3   | 9                   | 5                    | 8     |
| 4      | B5   | 12                  | 13                   | 8     |
| 4      | B6   | 10                  | 15                   | 8     |
| 4      | CG2  | 8                   | 11                   |       |

| Option | Zone | Current Bus<br>Time | Proposed Bus<br>Time |
|--------|------|---------------------|----------------------|
| 5      | B3   | 9                   | 5                    |
| 5      | B7   | 9                   | 12                   |
| 5      | RP6  | 7                   | 5                    |
| 5      | Т3   | 12                  | 11                   |
| 6      | B3   | 9                   | 5                    |
| 6      | B7   | 9                   | 12                   |
| 6      | RP6  | 7                   | 5                    |
| 7      | B3   | 9                   | 5                    |
| 7      | B5   | 7                   | 11                   |
| 7      | RP5  | 10                  | 15                   |
| 7      | Т3   | 12                  | 11                   |
| 8      | B3   | 9                   | 5                    |
| 8      | B5   | 7                   | 11                   |
| 8      | CG3  | 6                   | 6                    |
| 8      | RP5  | 10                  | 15                   |
| 8      | Т3   | 12                  | 11                   |



## **Committee Criteria**

- Minimize splits to community identity, subdivisions, and civic association areas
- Minimize travel time
- Keep schools below 100% utilization and eliminate relocatable classrooms
- Give consideration to community support mechanisms such as community centers
- Promote a diverse student body
- Minimize relocation of students out of their home school
- Reserve space and room for growth for approved plan development
- Consider overcapacity at schools with future shell build out capability
- Minimize a domino effect
- Maximize walkers
- Minimize displacement of home school students by the Chinese Immersion program
- Consider stability of school assignments over time for immersion students



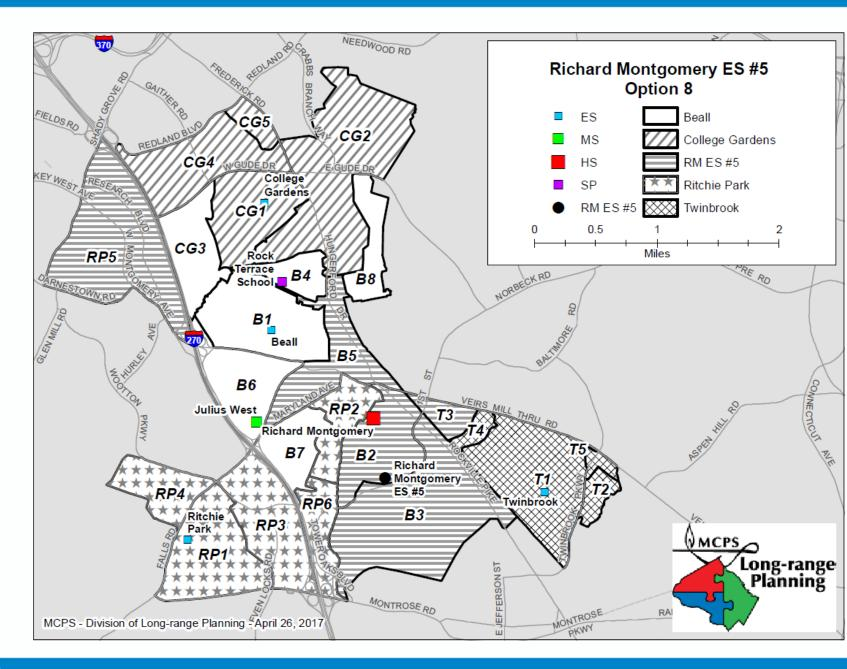
#### **Richard Montgomery Cluster ES #5 Option 8**

4/26/2017

|               | Proie  |   |   |   |  |  |  |  |  |   |   |  |
|---------------|--|---|---|---|--|--|--|--|--|---|---|--|
|               | Projected Number of Students Boundary Boundary |   |   |   |  |  | Race/Et  | hnic Com   | position   |   |   |  |
|               | Impleme  |   |   |   |  | % Afr.   | %  | %  | %  | %   | %   | %  |
| 2017-<br>2018 | 2018-<br>2019                                  | 2019-<br>2020   | 2020-<br>2021   | 2021-<br>2022   | 2022-<br>2023  | Amer.  | Asian  | Hispani<br>c   | White  | 2 or<br>More  | FARMS   | ESOL   |
|               |  | В   | eall Eler   | nentary   | School   |  |  |  |  |   |   |  |
| 0             |  |   |   |   |  |  |  |  |  |   |   |  |
|               |  |   |   |   |  |  |  |  |  |   |   |  |
| 813           | 849  | 855   | 865   | -   |  |  |  |  |  |   |   |  |
| 127%          | 133%   | 134%  | 136%  | 137%  |  | 12.1%  | 24.1%  | 22.0%  | 35.4%  | 6.4%  | 25.0%   | 15.4%  |
| (175)         | (211)  | (217)   | (227)   | (234)   | (233)  |  |  |  |  |   |   |  |
|               |  |   |   |   |  |  |  |  |  |   |   |  |
|               | 600  | 622   | 610   | 625   | 650  |  |  |  |  |   |   |  |
|               |  |   |   |   |  |  | 10 70/   | 10 40/   | 22 10/   | 1 4 40/   | 22.20/  | 27.6%  |
|               |  |   |   |   |  | 15.5%  | 19.7%  | 18.4%  | 32.1%  | 14.4%   | 32.3%   | 27.0%  |
| (175)         | 30   | 15  | 20  | 13  | (12)   |  |  |  |  |   |   |  |
|               |  | College   | Garden  | s Eleme   | ntary So   | chool  |  |  |  |   |   |  |
|               |  |   |   |   |  |  |  |  |  |   |   |  |
|               |  |   |   |   |  |  |  |  |  |   |   |  |
| 879           | 881  | 851   | 848   | 839   | 846  |  |  |  |  |   |   |  |
| 127%          | 127%   | 123%  | 122%  | 121%  | 122%   | 17.9%  | 22.2%  | 14.4%  | 38.2%  | 7.3%  | 14.5%   | 14.8%  |
| (186)         | (188)  | (158)   | (155)   | (146)   | (153)  |  |  |  |  |   |   |  |
|               |  |   |   |   |  |  |  |  |  |   |   |  |
|               |  |   |   |   |  |  |  |  |  |   |   |  |
| 879           | 650  | 649   | 662   | 658   |  |  |  |  |  |   |   |  |
| 127%          | 94%  | 94%   | 96%   |   |  |  | 24.0%  | 14.9%  | 35.4%  | 7.3%  | 16.2%   | 19.4%  |
| (186)         | 43   | 44  | 31  | 35  | 40   |  |  |  |  |   |   |  |
|               | 2017-<br>2018                                  | nted<br>2017-<br>2018         nted<br>2018-<br>2019           2018-<br>2019         2018-<br>2019           813         849           127%         133%           (175)         133%           127%         608           127%         95%           127%         608           127%         127%           (175)         881           127%         127%           (186)         127%           127%         650           127%         650           127%         94% | nted         2019-           2017-         2018-           2018         2019-           2019         2020           I         2019-           813         849           813         849           127%         133%           127%         133%           127%         133%           127%         123%           127%         95%           95%         98%           127%         95%           95%         98%           127%         123%           127%         123%           127%         123%           128         1158           8879         881           879         650           649         94% | nted<br>2017-<br>2018         2019-<br>2020         2020-<br>2021           2019-<br>2020         2020-<br>2021           I         2019-<br>2020         2020-<br>2021           I         I         I           813         849         855           127%         133%         134%           127%         133%         134%           127%         133%         134%           127%         2019-         2019-           813         608         623           127%         95%         98%           95%         98%         97%           127%         95%         98%           127%         127%         122%           127%         127%         122%           127%         127%         122%           127%         127%         122%           128         650         649           879         650         649           879         94%         94% | nted<br>2017-<br>2018         nted<br>2019-<br>2020         2020-<br>2021         2021-<br>2022           B         2019-<br>2020         2021-<br>2021         2021-<br>2022           B         S         2020-<br>2021         2021-<br>2022           B         S         S         S           B         S         S         S           B         S         S         S           127%         133%         134%         136%         137%           127%         133%         134%         136%         137%           (175)         C110         C17         C217         2021         2021           S         S         S         S         S         S         S           S         S         S         S         S         S         S           S </td <td>nted<br/>2017-<br/>2018         2019-<br/>2019         2020-<br/>2021         2021-<br/>2022         2022-<br/>2023           B13         849         855         865         872         871           127%         133%         134%         136%         137%         137%           (175)         (211)         (217)         (227)         (234)         (233)           813         608         623         618         625         650           127%         95%         98%         97%         98%         102%           127%         138         608         623         618         625         650           127%         95%         98%         97%         98%         102%         127%           127%         127%         127%         123%         122%         121%         122%           127%         127%         127%         123%         122%         121%         122%           127%         127%         127%         123%         122%         121%         122%           127%         6550         649         662         658         653           127%         94%         94%         96%         95%         94%<td>nted<br/>2017-<br/>20182019-<br/>20292020-<br/>20212021-<br/>20222022-<br/>2023<math>\%</math> Afr.<br/>Amer.813849855865872871127%133%134%136%137%137%127%133%1217(227)(234)137%(175)(211)(217)(227)(234)137%127%95%98%97%98%55598%97%20211315.5%(175)30152013127%95%152013127%127%123%122%121%127%127%123%122%121%127%127%123%122%121%127%127%123%122%121%127%94%96%95%95%94%94%96%95%94%</td><td>nted<br/>2017-<br/>2018         nted<br/>2019         2019-<br/>2020         2020-<br/>2021         2021-<br/>2022         <math>(3, 4, 4, 5, 4, 5, 5)</math> <math>(3, 4, 5, 5)</math>           B13         849         855         865         872         871         <math>(3, 7, 5)</math> <math>(2, 7, 7)</math> <math>(2, 7,</math></td><td>nted<br/>2017-nted<br/>2018-2019-<br/>2020-2020-<br/>2021-2021-<br/>2021-2020-<br/>2021-<math>\binom{96}{4}</math> Mr.<math>96</math><br/>Hispani<br/><math>\alpha</math>BII EIEEEEEEEEEEEEEEEEEEEEEEEEEEEEEEEEE</td><td>nted<br/>2017         nted<br/>2018         2019         2020         2020         2021         2022         2023         Amer.         Asian         <math>\phi_{m}</math> <math>\phi_{m}</math></td><td>nted<br/>2017         nted<br/>2018         2019-<br/>2022         2020-<br/>2021         2022-<br/>2022-<br/>2022         <math>ner.</math> <math>ner.</math></td><td>nted<br/>2017-<br/>2018         2019-<br/>2019         2020-<br/>2021         2022-<br/>2022         <math>6</math> Afr.         <math>90</math> <math>PARMS</math>           Image: Second colspan="4"&gt;Image: Second colspan= 400 Colspan="4"         Image: Second c</td></td> | nted<br>2017-<br>2018         2019-<br>2019         2020-<br>2021         2021-<br>2022         2022-<br>2023           B13         849         855         865         872         871           127%         133%         134%         136%         137%         137%           (175)         (211)         (217)         (227)         (234)         (233)           813         608         623         618         625         650           127%         95%         98%         97%         98%         102%           127%         138         608         623         618         625         650           127%         95%         98%         97%         98%         102%         127%           127%         127%         127%         123%         122%         121%         122%           127%         127%         127%         123%         122%         121%         122%           127%         127%         127%         123%         122%         121%         122%           127%         6550         649         662         658         653           127%         94%         94%         96%         95%         94% <td>nted<br/>2017-<br/>20182019-<br/>20292020-<br/>20212021-<br/>20222022-<br/>2023<math>\%</math> Afr.<br/>Amer.813849855865872871127%133%134%136%137%137%127%133%1217(227)(234)137%(175)(211)(217)(227)(234)137%127%95%98%97%98%55598%97%20211315.5%(175)30152013127%95%152013127%127%123%122%121%127%127%123%122%121%127%127%123%122%121%127%127%123%122%121%127%94%96%95%95%94%94%96%95%94%</td> <td>nted<br/>2017-<br/>2018         nted<br/>2019         2019-<br/>2020         2020-<br/>2021         2021-<br/>2022         <math>(3, 4, 4, 5, 4, 5, 5)</math> <math>(3, 4, 5, 5)</math>           B13         849         855         865         872         871         <math>(3, 7, 5)</math> <math>(2, 7, 7)</math> <math>(2, 7,</math></td> <td>nted<br/>2017-nted<br/>2018-2019-<br/>2020-2020-<br/>2021-2021-<br/>2021-2020-<br/>2021-<math>\binom{96}{4}</math> Mr.<math>96</math><br/>Hispani<br/><math>\alpha</math>BII EIEEEEEEEEEEEEEEEEEEEEEEEEEEEEEEEEE</td> <td>nted<br/>2017         nted<br/>2018         2019         2020         2020         2021         2022         2023         Amer.         Asian         <math>\phi_{m}</math> <math>\phi_{m}</math></td> <td>nted<br/>2017         nted<br/>2018         2019-<br/>2022         2020-<br/>2021         2022-<br/>2022-<br/>2022         <math>ner.</math> <math>ner.</math></td> <td>nted<br/>2017-<br/>2018         2019-<br/>2019         2020-<br/>2021         2022-<br/>2022         <math>6</math> Afr.         <math>90</math> <math>PARMS</math>           Image: Second colspan="4"&gt;Image: Second colspan= 400 Colspan="4"         Image: Second c</td> | nted<br>2017-<br>20182019-<br>20292020-<br>20212021-<br>20222022-<br>2023 $\%$ Afr.<br>Amer.813849855865872871127%133%134%136%137%137%127%133%1217(227)(234)137%(175)(211)(217)(227)(234)137%127%95%98%97%98%55598%97%20211315.5%(175)30152013127%95%152013127%127%123%122%121%127%127%123%122%121%127%127%123%122%121%127%127%123%122%121%127%94%96%95%95%94%94%96%95%94% | nted<br>2017-<br>2018         nted<br>2019         2019-<br>2020         2020-<br>2021         2021-<br>2022 $(3, 4, 4, 5, 4, 5, 5)$ $(3, 4, 5, 5)$ B13         849         855         865         872         871 $(3, 7, 5)$ $(2, 7, 7)$ $(2, 7,$ | nted<br>2017-nted<br>2018-2019-<br>2020-2020-<br>2021-2021-<br>2021-2020-<br>2021- $\binom{96}{4}$ Mr. $96$<br>Hispani<br>$\alpha$ BII EIEEEEEEEEEEEEEEEEEEEEEEEEEEEEEEEEE | nted<br>2017         nted<br>2018         2019         2020         2020         2021         2022         2023         Amer.         Asian $\phi_{m}$ | nted<br>2017         nted<br>2018         2019-<br>2022         2020-<br>2021         2022-<br>2022-<br>2022 $ner.$ | nted<br>2017-<br>2018         2019-<br>2019         2020-<br>2021         2022-<br>2022 $6$ Afr. $90$ $90$ $90$ $90$ $90$ $90$ $90$ $90$ $90$ $90$ $90$ $90$ $90$ $90$ $90$ $90$ $90$ $PARMS$ Image: Second colspan="4">Image: Second colspan= 400 Colspan="4"         Image: Second c |



- B2, B3, and B5 from Beall to RM ES #5.
- Chinese Immersion is moved from College Gardens to RM ES #5.
- CG3 from College Gardens to Beall ES
- RP5 from Ritchie Park to RM ES #5.
- T3 from Twinbrook to RM ES # 5





#### **Richard Montgomery Cluster ES #5 Option 8**

4/26/2017

|  |                             |                                      |                        |              |                         |                        |        |        |           | 2016-201 | .7        |                   |       |
|--|-----------------------------|--------------------------------------|------------------------|--------------|-------------------------|------------------------|--------|--------|-----------|----------|-----------|-------------------|-------|
|  |                             |                                      | ected Num              | ber of Stude | ents                    |                        |        | Race/E | thnic Com | position |           |                   |       |
|  |                             | Boundary<br>Implement<br>ed<br>2018- | 2019-                  | 2020-        | 2021-                   | 2022-                  | % Afr. | %      | %         | %        | %         | %                 | %     |
|  | 2018                        | 2010                                 | 2020                   | 2020         | 2022                    | 2023                   | Amer.  | Asian  | Hispanic  | White    | 2 or More | FARMS             | ESOL  |
|  |                             |                                      | Richa                  | rd Montg     | omery Cl                | uster ES               | #5     |        |           |          |           |                   |       |
| Maximum Number of Seats = 602  |                             |                                      |                        |              |                         |                        |        |        |           |          |           |                   |       |
| No Change:   |                             |                                      | New<br>School<br>Opens |              |                         |                        |        |        |           |          |           |                   |       |
| Number of Students   | -                           | о                                    | 0                      | 0            | 0                       | 0                      |        |        |           |          |           |                   |       |
| Percent of Building Occupied   |                             | 0%                                   | 0%                     | 0%           | 0%                      | 0%                     |        |        |           |          |           |                   |       |
| Available Seats  |                             | 602                                  | 602                    | 602          | 602                     | 602                    |        |        |           |          |           |                   |       |
| Richard Montgomery Cluster ES #5<br>attending area is comprised of RP5, B2,<br>B3, B5, T3, and Chinese Immersion.<br><i>With Change:</i> | _                           |                                      |                        |              |                         |                        |        |        |           |          |           |                   |       |
| Number of Students<br>Percent of Building Occupied   |                             | <b>609</b><br>101%                   | <b>620</b><br>103%     |              | <b>635</b><br>105%      | <b>643</b><br>107%     | 12.3%  | 29.8%  | 19.7%     | 32.7%    | 6 5.6%    | *FARM is<br>28.1% | 18.09 |
| Available Seats  |                             | (7)                                  | (18)                   | (30)         | (33)                    | (41)                   |        |        |           |          |           | without<br>CI.    |       |
|  |                             |                                      | Rito                   | hie Park     | Elementa                | ary Scho               | ol     |        |           |          |           |                   |       |
| Maximum Number of Seats= 387   | _                           |                                      |                        |              |                         |                        |        |        |           |          |           |                   |       |
| No Change:   | -                           |                                      |                        |              |                         |                        |        |        |           |          |           |                   |       |
| Number of Students   | 506                         | 514                                  | 501                    | 490          | 503                     | 501                    |        |        |           |          |           |                   |       |
| Percent of Building Occupied   | 131%                        | 133%                                 | 129%                   | 127%         | 130%                    | 129%                   | 12.6%  | 22.2%  | 18.1%     | 41.1%    | 6 5.9%    | 23.0%             | 11.3% |
| Available Seats  | (119)                       | (127)                                | (114)                  | (103)        | (116)                   | (114)                  |        |        |           |          |           |                   |       |
| Reassign zone RP5 to Richard<br>Montgomery Cluster ES #5.<br><i>With Change:</i>   | 500                         |                                      | 205                    | 270          |                         | 205                    |        |        |           |          |           |                   |       |
| Number of Students<br>Percent of Building Occupied<br>Available Seats  | <b>506</b><br>131%<br>(119) | 96%                                  | <b>385</b><br>99%<br>2 |              | <b>377</b><br>97%<br>10 | <b>385</b><br>99%<br>2 | 11.2%  | 20.1%  | 20.6%     | 41.4%    | 6.7%      | 25.9%             | 12.29 |

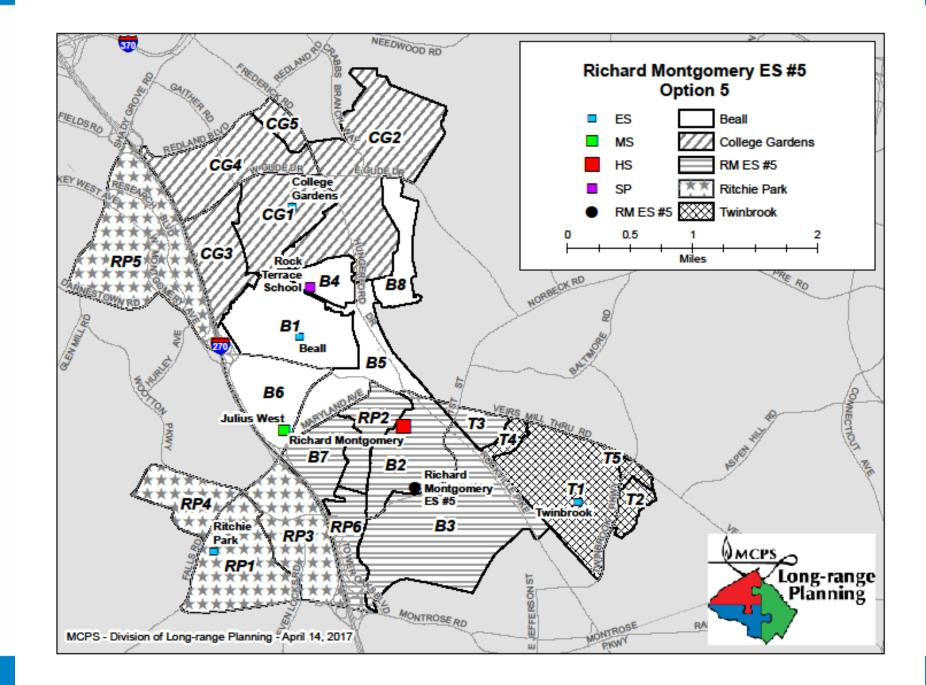


#### **Richard Montgomery Cluster ES #5 Option 8** 4/26/2017

|   |                               |  |                            |                            |               |                            |                 |            | 2                 | 016–201    | 7                 |            |           |
|---|-------------------------------|--|----------------------------|----------------------------|---------------|----------------------------|-----------------|------------|-------------------|------------|-------------------|------------|-----------|
|   |                               | Projec   | ted Num                    | per of Stu                 | dents         |                            | F               | Race/Eth   | nic Com           | positior   | 1                 |            |           |
|   | 2017–<br>2018                 | Boundar<br>y<br>Impleme<br>nted<br>2018–<br>2019 | 2019–<br>2020              | 2020–<br>2021              | 2021–<br>2022 | 2022–<br>2023              | % Afr.<br>Amer. | %<br>Asian | %<br>Hispani<br>c | %<br>White | %<br>2 or<br>More | %<br>FARMS | %<br>ESOL |
|   |                               |  | Twinb                      | rook E                     | lement        | ary Sc                     | hool            |            |                   |            |                   |            |           |
| Maximum Number of Seats=<br>553   |                               |  |                            |                            |               |                            |                 |            |                   |            |                   |            |           |
| No Change:<br>Number of Students<br>Percent of Building Occupied<br>Available Seats   | -<br>-<br>575<br>104%<br>(22) | 107%   | <b>587</b><br>106%<br>(34) | <b>599</b><br>108%<br>(46) |               | <b>581</b><br>105%<br>(28) | 10.7%           | 13.5%      | 61.0%             | 11.4%      | < 5%              | 68.7%      | 50.1%     |
| Reassign zone T3 to Richard<br>Montgomery Cluster ES # 5.<br><u>With Change:</u><br>Number of Students<br>Percent of Building Occupied<br>Available Seats | <b>575</b><br>104%<br>(22)    | 93%  | <b>506</b><br>92%<br>47    |                            |               | <b>523</b><br>95%<br>30    | 11.2%           | 13.6%      | 60.9%             | 10.3%      | < 5%              | 60.1%      | 45.0%     |



- B2, B3, and B7 from Beall to RM ES #5.
- Chinese Immersion is moved from College Gardens to RM ES #5.
- RP2 and RP6 from Ritchie Park to RM ES #5.
- T3 from Twinbrook to RM ES # 5.



|  |           |                             |            |              |           |           |        |         |          | 2016–201 | 7         |       |       |
|--|-----------|-----------------------------|------------|--------------|-----------|-----------|--------|---------|----------|----------|-----------|-------|-------|
|  |           | Pro                         | jected Num | ber of Stude | ents      |           |        | Race/Et | hnic Com | position |           |       |       |
|  |           | Boundary<br>Implement<br>ed |            |              |           |           | % Afr. | %       | %        | %        | %         | %     | %     |
|  | 2017–2018 | 2018–2019                   | 2019–2020  | 2020–2021    | 2021–2022 | 2022–2023 | Amer.  | Asian   | Hispanic | White    | 2 or More | FARMS | ESOL  |
|  |           |                             | E          | Beall Elei   | nentary   | School    |        |         |          |          |           |       |       |
| Maximum Number of Seats = 638  |           |                             |            |              |           |           |        |         |          |          |           |       |       |
| No Change:   | _         |                             |            |              |           |           |        |         |          |          |           |       |       |
| Number of Students   | 813       |                             |            |              |           |           |        |         |          |          |           |       |       |
| Percent of Building Occupied   | 127%      |                             |            |              |           |           |        | 24.1%   | 22.0%    | 35.4%    | 6.4%      | 25.0% | 15.4% |
| Available Seats  | (175)     | (211)                       | (217)      | (227)        | (234)     | (233)     |        |         |          |          |           |       |       |
| Reassign zones B2, B3, and B7 to<br>Richard Montgomery Cluster ES #5.<br><i>With Change:</i> |           |                             |            |              |           |           |        |         |          |          |           |       |       |
| Number of Students   | 813       | 571                         | 584        | 584          | 603       | 628       |        |         |          |          |           |       |       |
| Percent of Building Occupied   | 127%      | 89%                         | 91%        | 92%          | 94%       | 98%       | 16.7%  | 19.5%   | 19.3%    | 29.6%    | 14.9%     | 35.4% | 30.4% |
| Available Seats  | (175)     | 67                          | 55         | 54           | 36        | 10        |        |         |          |          |           |       |       |
|  |           |                             |            |              |           |           |        |         |          |          |           |       |       |



|  |                                  |                             |                             |              |           |                             |        |         |          | 2016–201 | 7         |       |       |
|--|----------------------------------|-----------------------------|-----------------------------|--------------|-----------|-----------------------------|--------|---------|----------|----------|-----------|-------|-------|
|  |                                  | Pro                         | jected Num                  | ber of Stude | ents      |                             |        | Race/Et | hnic Com | position |           |       |       |
|  |                                  | Boundary<br>Implement<br>ed |                             |              |           |                             | % Afr. | %       | %        | %        | %         | %     | %     |
|  | 2017-2018                        | 2018–2019                   | 2019–2020                   | 2020–2021    | 2021–2022 | 2022–2023                   | Amer.  | Asian   | Hispanic | White    | 2 or More | FARMS | ESOL  |
|  |                                  |                             | College                     | e Garder     | ns Eleme  | entary Sc                   | hool   |         |          |          |           |       |       |
| Maximum Number of Seats= 693   | _                                |                             |                             |              |           |                             |        |         |          |          |           |       |       |
| No Change:<br>Number of Students<br>Percent of Building Occupied<br>Available Seats  | -<br><b>879</b><br>127%<br>(186) | 127%                        | <b>851</b><br>123%<br>(158) | 122%         | 121%      | <b>846</b><br>122%<br>(153) | 17.9%  | 22.2%   | 5 14.4%  | 38.2%    | 6 7.3%    | 14.5% | 14.8% |
| Chinese Immersion is moved to<br>Richard Montgomery Cluster ES #5.<br><u>With Change:</u><br>Number of Students<br>Percent of Building Occupied<br>Available Seats | <b>879</b><br>127%<br>(186)      | 5 104%                      |                             |              | 105%      | <b>728</b><br>105%<br>(35)  | 17.5%  | 23.1%   | 5 14.3%  | 37.9%    | 5 7.2%    | 15.5% | 18.4% |



|  |                  |                              |            |             |           |           |        |         |          | 2016–201 | 7         |  |       |
|--|------------------|------------------------------|------------|-------------|-----------|-----------|--------|---------|----------|----------|-----------|--|-------|
|  |                  | -                            | jected Num | ber of Stud | ents      |           | -      | Race/Et | hnic Com | position | 1         |  |       |
|  |                  | Boundary<br>Implement<br>ed  |            |             |           |           | % Afr. | %       | %        | %        | %         | %  | %     |
|  | 2017–2018        | 2018–2019                    | 2019–2020  | 2020–2021   | 2021–2022 | 2022–2023 | Amer.  | Asian   | Hispanic | White    | 2 or More | FARMS                                      | ESOL  |
|  |                  |                              | Richar     | d Montg     | omery (   | Cluster E | ES #5  |         |          |          |           |  |       |
| Maximum Number of Seats= 602   | -                |                              |            |             |           |           |        |         |          |          |           |  |       |
| <u>No Change:</u><br>Number of Students<br>Percent of Building Occupied<br>Available Seats   | -                | <b>0</b><br><i>0%</i><br>602 | 0%         | 0%          | 6 0%      |           |        |         |          |          |           |  |       |
| Richard Montgomery Cluster ES #5<br>attending area is comprised of RP2,<br>RP6, B2, B3, B7, T3, and Chinese<br>Immersion<br><u>With Change:</u><br>Number of Students<br>Percent of Building Occupied<br>Available Seats | - <b>0</b><br>0% | 1                            | 98%        | 99%         | 5 97%     | 99%       |        | 30.4%   | 28.7%    | 26.2%    | 6 < 5 %   | 29.7%<br>*FARM is<br>37%<br>without<br>CI. | 19.89 |



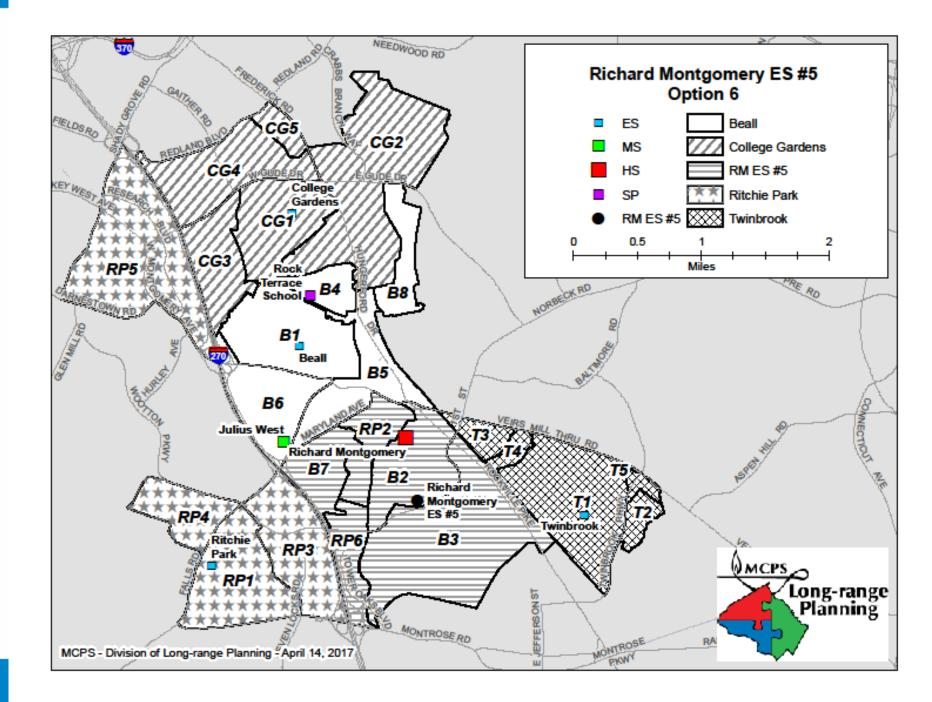
|   |                             |                             |                        |              |           |           |        |         |          | 2016–201 | 7         |       |       |
|---|-----------------------------|-----------------------------|------------------------|--------------|-----------|-----------|--------|---------|----------|----------|-----------|-------|-------|
|   |                             | Pro                         | jected Num             | ber of Stude | ents      |           |        | Race/Et | hnic Com | position |           |       |       |
|   |                             | Boundary<br>Implement<br>ed |                        |              |           |           | % Afr. | %       | %        | %        | %         | %     | %     |
|   | 2017-2018                   | 2018-2019                   | 2019–2020              | 2020–2021    | 2021–2022 | 2022–2023 | Amer.  | Asian   | Hispanic | White    | 2 or More | FARMS | ESOL  |
|   |                             | -                           | Ritcl                  | hie Park     | Element   | ary Scho  | ool    |         |          |          |           | -     |       |
| Maximum Number of Seats= 387  | -                           |                             |                        |              |           |           |        |         |          |          |           |       |       |
| No Change:<br>Number of Students<br>Percent of Building Occupied<br>Available Seats   | -<br>506<br>131%<br>(119)   | 5 133%                      |                        | 127%         | 130%      | 129%      | 12.6%  | 22.2%   | 5 18.1%  | 41.1%    | 5.9%      | 23.0% | 11.3% |
| Reassign zones RP2 and RP6 to<br>Richard Montgomery Cluster ES #5.<br><i>With Change:</i><br>Number of Students<br><i>Percent of Building Occupied</i><br>Available Seats | <b>506</b><br>131%<br>(119) | 96%                         | <b>379</b><br>98%<br>ε |              | 98%       |           |        | 19.6%   | 5 12.3%  | 50.5%    | 5 7.1%    | 11.9% | 6.9%  |



|   |                            |                             |                            |              |           |           |        |         |          | 2016–201 | 7         |       |       |
|---|----------------------------|-----------------------------|----------------------------|--------------|-----------|-----------|--------|---------|----------|----------|-----------|-------|-------|
|   |                            | Pro                         | ected Num                  | ber of Stude | ents      |           |        | Race/Et | hnic Com | position |           |       |       |
|   |                            | Boundary<br>Implement<br>ed |                            |              |           |           | % Afr. | %       | %        | %        | %         | %     | %     |
|   | 2017-2018                  | 2018–2019                   | 2019–2020                  | 2020–2021    | 2021–2022 | 2022–2023 | Amer.  | Asian   | Hispanic | White    | 2 or More | FARMS | ESOL  |
|   |                            | -                           | Twi                        | nbrook E     | Elementa  | ry Scho   | ol     |         |          |          |           |       |       |
| Maximum Number of Seats= 553  |                            |                             |                            |              |           |           |        |         |          |          |           |       |       |
| No Change:<br>Number of Students<br>Percent of Building Occupied<br>Available Seats   | -<br>575<br>104%<br>(22)   | 6 107%                      | <b>587</b><br>106%<br>(34) | 108%         | 108%      | 105%      | 10.7%  | 13.5%   | 61.0%    | 11.4%    | 5 < 5 %   | 68.7% | 50.1% |
| Reassign zone T3 to Richard<br>Montgomery Cluster ES # 5.<br><u>With Change:</u><br>Number of Students<br>Percent of Building Occupied<br>Available Seats | <b>575</b><br>104%<br>(22) | 6 93%                       | <b>506</b><br>92%<br>47    | 93%          |           | 95%       | 11.2%  | 13.6%   | 60.9%    | 10.3%    | 5 < 5 %   | 60.1% | 45.0% |



- B2, B3, and B7 from Beall to RM ES #5.
- Chinese Immersion is moved from College Gardens to RM ES #5.
- RP2 and RP6 from Ritchie Park to RM ES #5.



|  |           |                             |            |              |           |           |        |         |          | 2016–201 | 7         |       |       |
|--|-----------|-----------------------------|------------|--------------|-----------|-----------|--------|---------|----------|----------|-----------|-------|-------|
|  |           | Pro                         | jected Num | ber of Stude | ents      |           |        | Race/Et | hnic Com | position |           |       |       |
|  |           | Boundary<br>Implement<br>ed |            |              |           |           | % Afr. | %       | %        | %        | %         | %     | %     |
|  | 2017–2018 | 2018–2019                   | 2019–2020  | 2020–2021    | 2021–2022 | 2022–2023 | Amer.  | Asian   | Hispanic | White    | 2 or More | FARMS | ESOL  |
|  |           |                             | E          | Beall Elei   | mentary   | School    |        |         |          |          |           |       |       |
| Maximum Number of Seats = 638  | 0         |                             |            |              |           |           |        |         |          |          |           |       |       |
| No Change:   |           |                             |            |              |           |           |        |         |          |          |           |       |       |
| Number of Students   | 813       | 849                         | 855        | 865          | 872       | 871       |        |         |          |          |           |       |       |
| Percent of Building Occupied   | 127%      | 133%                        | 134%       | 136%         | 137%      | 137%      | 12.1%  | 24.1%   | 22.0%    | 35.4%    | 6.4%      | 25.0% | 15.4% |
| Available Seats  | (175)     | (211)                       | (217)      | (227)        | (234)     | (233)     |        |         |          |          |           |       |       |
| Reassign zones B2, B3, and B7 to<br>Richard Montgomery Cluster ES #5.<br><i>With Change:</i> |           |                             |            |              |           |           |        |         |          |          |           |       |       |
| Number of Students   | 813       | 571                         | 584        | 584          | 603       | 628       |        |         |          |          |           |       |       |
| Percent of Building Occupied   | 127%      | 89%                         | 91%        | 92%          | 94%       | 98%       | 16.7%  | 19.5%   | 19.3%    | 29.6%    | 14.9%     | 35.4% | 30.4% |
| Available Seats  | (175)     | 67                          | 55         | 54           | 36        | 10        |        |         |          |          |           |       |       |
|  |           |                             |            |              |           |           |        |         |          |          |           |       |       |



|   |                             |                             |                             |              |           |           |        |         |          | 2016–201 | 7         | _     |       |
|---|-----------------------------|-----------------------------|-----------------------------|--------------|-----------|-----------|--------|---------|----------|----------|-----------|-------|-------|
|   |                             | Pro                         | jected Num                  | ber of Stude | ents      |           |        | Race/Et | hnic Com | position |           |       |       |
|   |                             | Boundary<br>Implement<br>ed |                             |              |           |           | % Afr. | %       | %        | %        | %         | %     | %     |
|   | 2017-2018                   | 2018–2019                   | 2019–2020                   | 2020–2021    | 2021–2022 | 2022–2023 | Amer.  | Asian   | Hispanic | White    | 2 or More | FARMS | ESOL  |
|   |                             |                             | College                     | e Garder     | ns Eleme  | entary Sc | chool  |         |          |          |           |       |       |
| Maximum Number of Seats= 693  | -                           |                             |                             |              |           | _         |        |         |          |          |           |       |       |
| No Change:<br>Number of Students<br>Percent of Building Occupied<br>Available Seats   | -<br>879<br>127%<br>(186)   | 6 127%                      | <b>851</b><br>123%<br>(158) | 122%         | 121%      | 122%      | 17.9%  | 22.2%   | 14.4%    | 38.2%    | 6 7.3%    | 14.5% | 14.8% |
| Chinese Immersion is moved to<br>Richard Montgomery Cluster ES #5.<br><i>With Change:</i><br>Number of Students<br><i>Percent of Building Occupied</i><br>Available Seats | <b>879</b><br>127%<br>(186) | 6 104%                      |                             | 106%         | 105%      |           |        | 23.1%   | 14.3%    | 37.9%    | 5 7.2%    | 15.5% | 18.4% |



|   |           |                             |            |             |           |           |        |         |          | 2016–201 | 7         |                 |       |
|---|-----------|-----------------------------|------------|-------------|-----------|-----------|--------|---------|----------|----------|-----------|-----------------|-------|
|   |           |                             | jected Num | ber of Stud | ents      | 1         |        | Race/Et | hnic Com | position |           |                 |       |
|   |           | Boundary<br>Implement<br>ed |            |             |           |           | % Afr. | %       | %        | %        | %         | %               | %     |
|   | 2017-2018 | 2018–2019                   | 2019–2020  | 2020–2021   | 2021–2022 | 2022–2023 | Amer.  | Asian   | Hispanic | White    | 2 or More | FARMS           | ESOL  |
|   |           |                             | Richar     | d Montg     | omery (   | Cluster E | ES #5  |         |          |          |           |                 |       |
| Maximum Number of Seats = 602   |           |                             |            |             |           |           |        |         |          |          |           |                 |       |
| No Change:  |           |                             |            |             |           |           |        |         |          |          |           |                 |       |
| Number of Students<br>Percent of Building Occupied<br>Available Seats   |           | <b>0</b><br>0%<br>602       | 0%         | 0%          | 0%        |           |        |         |          |          |           |                 |       |
| Richard Montgomery Cluster ES #5<br>attending area is comprised of RP2,<br>RP6, B2, B3, B7, and Chinese<br>Immersion. |           |                             |            |             |           |           |        |         |          |          |           |                 |       |
| <u>With Change:</u><br>Number of Students<br>Percent of Building Occupied   | -         | <b>530</b><br>88%           |            |             |           |           |        | 33.2%   | 5 22.5%  | 26.8%    | 5.7%      | *FARM is<br>38% | 19.6% |
| Available Seats   |           | 72                          | 60         | 53          | 66        | 52        |        |         |          |          |           | without<br>CI.  |       |



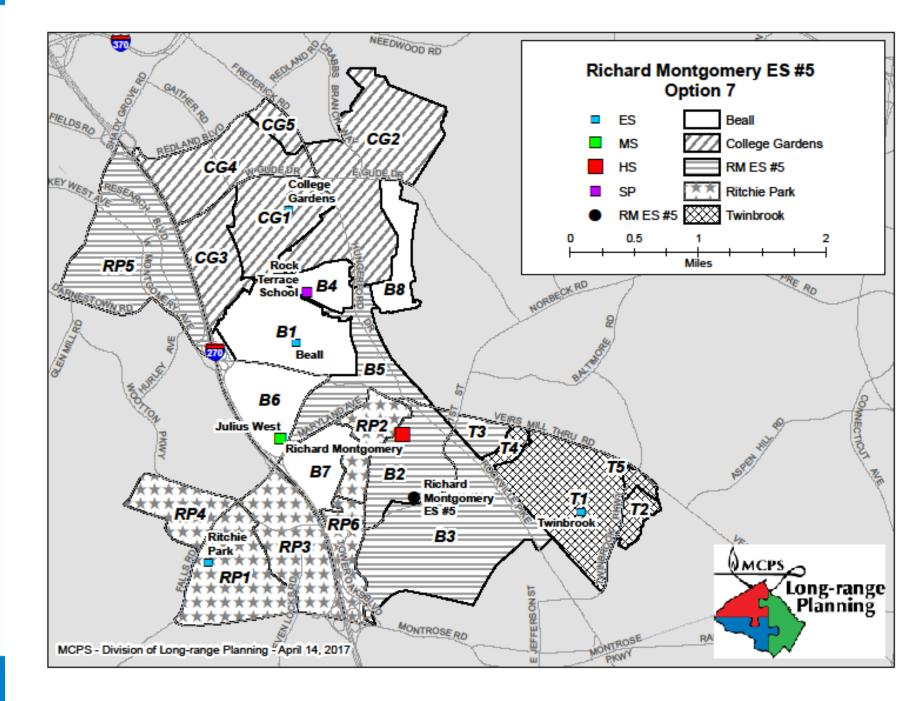
|  |   |                             |                        |              |           |           |        |         |          | 2016–201 | 7         |       |       |
|--|---|-----------------------------|------------------------|--------------|-----------|-----------|--------|---------|----------|----------|-----------|-------|-------|
|  |   | Pro                         | jected Num             | ber of Stude | ents      |           |        | Race/Et | hnic Com | position |           |       |       |
|  |   | Boundary<br>Implement<br>ed |                        |              |           |           | % Afr. | %       | %        | %        | %         | %     | %     |
|  | 2017-2018   | 2018–2019                   | 2019–2020              | 2020–2021    | 2021–2022 | 2022–2023 | Amer.  | Asian   | Hispanic | White    | 2 or More | FARMS | ESOL  |
|  |   |                             | Ritch                  | nie Park     | Element   | ary Scho  | ool    |         |          |          |           |       |       |
| Maximum Number of Seats= 387   | -   |                             |                        |              |           |           |        |         |          |          |           |       |       |
| <u>No Change:</u><br>Number of Students<br>Percent of Building Occupied<br>Available Seats   | -<br>-<br>-<br>-<br>-<br>-<br>-<br>-<br>-<br>-<br>-<br>-<br>-<br>-<br>-<br>-<br>-<br>-<br>- | 133%                        |                        |              | 130%      | 129%      | 12.6%  | 22.2%   | 18.1%    | 41.1%    | 5.9%      | 23.0% | 11.3% |
| Reassign zones RP2 and RP6 to<br>Richard Montgomery Cluster ES #5.<br><u>With Change:</u><br>Number of Students<br>Percent of Building Occupied<br>Available Seats | <b>506</b><br>131%<br>(119)   | 96%                         | <b>379</b><br>98%<br>8 |              |           |           |        | 19.6%   | 12.3%    | 50.5%    | 5 7.1%    | 11.9% | 6.9%  |



|                              |           |                             |            |              |           |           |        |         |          | 2016–201 | 7         |       |       |
|------------------------------|-----------|-----------------------------|------------|--------------|-----------|-----------|--------|---------|----------|----------|-----------|-------|-------|
|                              |           | Pro                         | jected Num | ber of Stude | ents      |           |        | Race/Et | hnic Com | position |           |       |       |
|                              |           | Boundary<br>Implement<br>ed |            |              |           |           | % Afr. | %       | %        | %        | %         | %     | %     |
|                              | 2017–2018 | 2018–2019                   | 2019–2020  | 2020–2021    | 2021–2022 | 2022–2023 | Amer.  | Asian   | Hispanic | White    | 2 or More | FARMS | ESOL  |
|                              |           |                             | Twi        | nbrook E     | Elementa  | ry Scho   | ol     |         |          |          |           |       |       |
| Maximum Number of Seats= 553 |           |                             |            |              |           |           |        |         |          |          |           |       |       |
| No Change:                   | L         |                             |            |              |           |           |        |         |          |          |           |       |       |
| Number of Students           | 575       | 5 593                       | 587        | 599          | 596       | 581       |        |         |          |          |           |       |       |
| Percent of Building Occupied | 104%      | <i>.</i> 107%               | 106%       | 108%         | 108%      | 105%      | 10.7%  | 13.5%   | 61.0%    | 11.4%    | 6 < 5%    | 68.7% | 50.1% |
| Available Seats              | (22)      | ) (40)                      | (34)       | (46)         | (43)      | (28)      |        |         |          |          |           |       |       |
| No Boundary Change           |           |                             |            |              |           |           |        |         |          |          |           |       |       |
| With Change:                 |           |                             |            |              |           |           |        |         |          |          |           |       |       |
| Number of Students           | 575       | 5 593                       | 587        | 599          | 596       | 581       |        |         |          |          |           |       |       |
| Percent of Building Occupied | 104%      | 6 107%                      | 106%       | 108%         | 108%      | 105%      | 10.7%  | 13.5%   | 61.0%    | 11.4%    | 6 < 5%    | 68.7% | 50.1% |
| Available Seats              | (22)      | ) (40)                      | (34)       | (46)         | (43)      | (28)      |        |         |          |          |           |       |       |
|                              | ()        |                             |            |              | (10)      | (20)      |        |         |          |          |           |       |       |



- B2, B3, and B5 from Beall to RM ES #5.
- Chinese Immersion is moved from College Gardens to RM ES #5.
- RP5 from Ritchie Park to RM ES #5.
- T3 from Twinbrook to RM ES # 5.



|   |                             |                             |            |              |           |           |        |         |          | 2016–201 | 7         | _     |       |
|---|-----------------------------|-----------------------------|------------|--------------|-----------|-----------|--------|---------|----------|----------|-----------|-------|-------|
|   |                             | Pro                         | jected Num | ber of Stude | ents      |           |        | Race/Et | hnic Com | position |           |       |       |
|   |                             | Boundary<br>Implement<br>ed |            |              |           |           | % Afr. | %       | %        | %        | %         | %     | %     |
|   | 2017-2018                   | 2018–2019                   | 2019–2020  | 2020–2021    | 2021–2022 | 2022–2023 | Amer.  | Asian   | Hispanic | White    | 2 or More | FARMS | ESOL  |
|   |                             |                             | E          | Beall Elei   | mentary   | School    |        |         |          |          |           |       |       |
| Maximum Number of Seats = 638   | 0                           |                             |            |              |           |           |        |         |          |          |           |       |       |
| <i>No Change:</i><br>Number of Students<br><i>Percent of Building Occupied</i><br>Available Seats   | <b>813</b><br>127%<br>(175) | 133%                        |            | 136%         |           |           | 12.1%  | 24.1%   | 22.0%    | 35.4%    | 6.4%      | 25.0% | 15.4% |
| Reassign zones B2, B3, and B5 to<br>Richard Montgomery Cluster ES #5.<br><u>With Change:</u><br>Number of Students<br>Percent of Building Occupied<br>Available Seats | <b>813</b><br>127%<br>(175) | 84%                         | 86%        | 85%          | 86%       | 90%       | 16.1%  | 20.2%   | 19.2%    | 29.5%    | 5 15.1%   | 35.6% | 30.2% |



|  |                                  |                             |                             |              |           |           |        |         |          | 2016–201 | 7         |       |       |
|--|----------------------------------|-----------------------------|-----------------------------|--------------|-----------|-----------|--------|---------|----------|----------|-----------|-------|-------|
|  |                                  | Pro                         | jected Num                  | ber of Stude | ents      |           |        | Race/Et | hnic Com | position |           |       |       |
|  |                                  | Boundary<br>Implement<br>ed |                             |              |           |           | % Afr. | %       | %        | %        | %         | %     | %     |
|  | 2017-2018                        | 2018–2019                   | 2019–2020                   | 2020–2021    | 2021–2022 | 2022–2023 | Amer.  | Asian   | Hispanic | White    | 2 or More | FARMS | ESOL  |
|  |                                  |                             | College                     | e Garder     | ns Eleme  | entary So | chool  |         |          |          |           |       |       |
| Maximum Number of Seats= 693   | -                                |                             |                             |              |           |           |        |         |          |          |           |       |       |
| No Change:<br>Number of Students<br>Percent of Building Occupied<br>Available Seats  | -<br><b>879</b><br>127%<br>(186) | 127%                        | <b>851</b><br>123%<br>(158) | 122%         | 121%      | 122%      |        | 22.2%   | 14.4%    | 38.2%    | 5 7.3%    | 14.5% | 14.8% |
| Chinese Immersion is moved to<br>Richard Montgomery Cluster ES #5.<br><i>With Change:</i><br>Number of Students<br>Percent of Building Occupied<br>Available Seats | <b>879</b><br>127%<br>(186,      | 104%                        |                             | 106%         | 105%      | 105%      | 17.5%  | 23.1%   | 14.3%    | 37.9%    | 5 7.2%    | 15.5% | 18.4% |



|  |           |                             |            |             |           |           |        |         | :        | 2016–201 | 7         |  |       |
|--|-----------|-----------------------------|------------|-------------|-----------|-----------|--------|---------|----------|----------|-----------|--|-------|
|  |           |                             | jected Num | ber of Stud | ents      |           |        | Race/Et | hnic Com | position | 1         |  |       |
|  |           | Boundary<br>Implement<br>ed |            |             |           |           | % Afr. | %       | %        | %        | %         | %  | %     |
|  | 2017–2018 | 2018–2019                   | 2019–2020  | 2020–2021   | 2021–2022 | 2022–2023 | Amer.  | Asian   | Hispanic | White    | 2 or More | FARMS  | ESOL  |
|  |           |                             | Richar     | d Montg     | omery C   | Cluster E | ES #5  |         |          |          |           | -  |       |
| Maximum Number of Seats = 602  |           |                             |            |             |           |           |        |         |          |          |           |  |       |
| <i>No Change:</i><br>Number of Students<br>Percent of Building Occupied<br>Available Seats   | -         | 0<br>0%<br>602              | 6 0%       |             | 0%        |           |        |         |          |          |           |  |       |
| Richard Montgomery Cluster ES #5<br>attending area is comprised of RP5,<br>B2, B3, B5, T3, and Chinese<br>Immersion.<br><i>With Change:</i><br><b>Number of Students</b><br><i>Percent of Building Occupied</i><br>Available Seats | -         | <b>609</b><br>101%<br>(7)   | 5 103%     | 105%        | 105%      | 107%      |        | 29.8%   | 19.7%    | 32.7%    | 5.6%      | 22.9%<br>*FARM is<br>28.1%<br>without<br>Cl. | 18.0% |



|   |   |                             |                        |              |           |                        |        |         |          | 2016–201 | 7         |       |       |
|---|---|-----------------------------|------------------------|--------------|-----------|------------------------|--------|---------|----------|----------|-----------|-------|-------|
|   |   | Pro                         | jected Num             | ber of Stude | ents      |                        |        | Race/Et | hnic Com | position |           |       |       |
|   |   | Boundary<br>Implement<br>ed |                        |              |           |                        | % Afr. | %       | %        | %        | %         | %     | %     |
|   | 2017-2018                               | 2018–2019                   | 2019–2020              | 2020–2021    | 2021–2022 | 2022–2023              | Amer.  | Asian   | Hispanic | White    | 2 or More | FARMS | ESOL  |
|   |   | -                           | Ritcl                  | nie Park     | Element   | ary Scho               | ool    |         |          |          |           | -     |       |
| Maximum Number of Seats= 387  | -                                       |                             |                        |              |           | -                      |        |         |          |          |           |       |       |
| No Change:<br>Number of Students<br>Percent of Building Occupied<br>Available Seats   | -<br>506<br>131%<br>(119)               | 6 133%                      |                        | 127%         | 130%      |                        |        | 22.2%   | 18.1%    | 41.1%    | 5.9%      | 23.0% | 11.3% |
| Reassign zone RP5 to Richard<br>Montgomery Cluster ES #5.<br><u>With Change:</u><br>Number of Students<br>Percent of Building Occupied<br>Available Seats | <b>506</b><br>131%<br>(119 <sub>)</sub> | 96%                         | <b>385</b><br>99%<br>2 |              |           | <b>385</b><br>99%<br>2 |        | 20.1%   | 20.6%    | 41.4%    | 6.7%      | 25.9% | 12.2% |



|   |                            |                             |                            |              |           |           |        |         |           | 2016–201 | 7         |       |       |
|---|----------------------------|-----------------------------|----------------------------|--------------|-----------|-----------|--------|---------|-----------|----------|-----------|-------|-------|
|   |                            | Proj                        | ected Num                  | ber of Stude | ents      |           |        | Race/Et | hnic Comp | position | 1         |       |       |
|   |                            | Boundary<br>Implement<br>ed |                            |              |           |           | % Afr. | %       | %         | %        | %         | %     | %     |
|   | 2017–2018                  | 2018–2019                   | 2019–2020                  | 2020–2021    | 2021–2022 | 2022–2023 | Amer.  | Asian   | Hispanic  | White    | 2 or More | FARMS | ESOL  |
|   |                            | -                           | Twi                        | nbrook E     | Elementa  | ry Scho   | ol     |         |           |          |           |       |       |
| Maximum Number of Seats= 553  |                            |                             |                            |              |           |           |        |         |           |          |           |       |       |
| No Change:<br>Number of Students<br>Percent of Building Occupied<br>Available Seats   | -<br>575<br>104%<br>(22)   | 6 107%                      | <b>587</b><br>106%<br>(34) | 5 108%       | 108%      | 105%      | 10.7%  | 13.5%   | 61.0%     | 11.4%    | 6 < 5%    | 68.7% | 50.1% |
| Reassign zone T3 to Richard<br>Montgomery Cluster ES # 5.<br><u>With Change:</u><br>Number of Students<br>Percent of Building Occupied<br>Available Seats | <b>575</b><br>104%<br>(22) | 93%                         | <b>506</b><br>92%<br>47    | 93%          |           | 95%       | 11.2%  | 13.6%   | 60.9%     | 10.3%    | 6 < 5%    | 60.1% | 45.0% |



| Representative: John Doe  | Meets<br>Criterion | Does not<br>Meet<br>Criterion | School:  |
|---|--------------------|-------------------------------|--|
| Evaluation Criteria   | Option<br>Number   | Option<br>Number              | Narrative Evaluation Statement   |
| Keep communities together.  |                    | 1-5                           | Arora Hills community is split by phases 1 & 2/3 &4  |
| Minimize travel distances to schools and maximize walking access. | all                |                               | I think they are all about the same. Some schools could have more walkers with the addition of crossing guards.  |
| Ensure safe walking access for students.                          | ?                  | ?                             | Again – some safe walking depends on crossing guards, stop signs, lights, etc.   |
| Minimize island assignments and promote contiguous service areas. | all                |                               | Don't think there are any island assignments.  |
| Keep schools within their capacities.                             | 4                  | 1, 2, 3, 5-7                  | Option #4 keeps each of the three schools projected enrollment closest to capacity, not putting one school way over and one another under. I feel all schools should be equally utilized to their intended capacity. |
| Maintain diversity at schools                                     | 1-7                |                               | Looks fairly even across the board.  |
| Distribute areas with future development to multiple schools.     | ?                  | ?                             |  |

Additional Comments:

Option 7 is best for the residents of Sycamore Farm Drive (CG 8b). They are included with the rest of CV in this option. There are 23 families that live on that road and most of the street signed a "petition" stating they want to go to the new school and stay with the rest of their community. The few that did not sign it were not home over a 2 week period to answer the door.

Option 4 is also good because it utilizes the three schools capacities the best. I feel that is important so no one school is "stripped of staffing."

#### XYZ Middle School PTA Position Paper Middle School Boundary Selection Committee

The XYZ PTA welcomes .... comment on process ....

...knew that it was not our role to speak for one or two particular communities. Instead, we considered which boundary options would create two middle schools that:

- Provide equitable programs at the two middle schools, both academic and extracurricular.
- Invite and facilitate engagement from parents and guardians at both locations, yielding two vibrant and engaged student and parent communities .....

Many of our parents remarked on the fact that ...

Though we know that each school will develop its own character and culture, we still liked the idea that ...,.

TOPIC

- Analysis
- Criteria
- Local context



### **Review Draft Committee Report**



### **Next Steps**

- May 9 Second Community-wide meeting to present options and get feedback.
- May 17 Committee members submit option evaluations and schools submit position papers
- June 1, 2017 Committee report received
- October Superintendent's recommendation released
- November Board of Education Work session in early November 2017
  - Public hearing mid-November 2017
  - Decision on boundaries by end of November 2017
  - Boundary changes effective September 2018 with opening of new school



# **Questions?**

Committee questions
 Observer questions



### **Committee Schedule**

All meetings will be held from 7:00 p.m. to 9:00 p.m. at College Gardens ES

- Feb 28 First Community-wide meeting to present process and timeline
- 1Mar 15Committee charge, overview of process, timeline, review of zones to build<br/>options, development of criteria to evaluate options
- 2 Mar 23 Staff presents first set of options
- 3 Apr 5 Feedback on first set of options

5

- 4 Apr 25 If needed, staff presents a second set of options.
  - May 3 Feedback on second set of options and draft committee report.
    - May 9 Second Community-wide meeting to present options and get feedback.
- 6 May 17 Committee members submit option evaluations and schools submit position papers (If needed)

www.montgomeryschoolsmd.org/departments/planning/rmes.aspx



Thank you for attending.

### All materials will be posted on the following website:

www.montgomeryschoolsmd.org/departments/planning/rmes.aspx

