


The Meeting Process...

This meeting is taking place on Zoom.

Please sign in on the Chat




• Please provide your affliation (HOA, MCPS Parent, etc) and email address.

Please mute your microphone.



Use of your camera is optional.

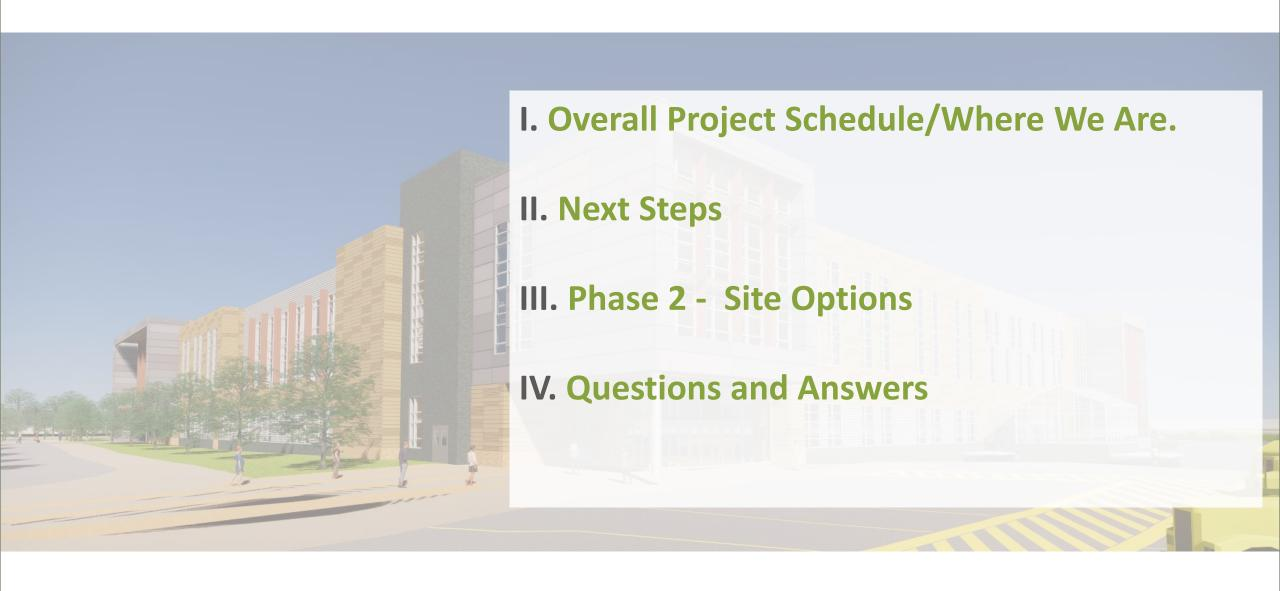
Please put any questions in the chat:



There will be a question and answer period at the end of the session.

Thank you for coming!

Agenda

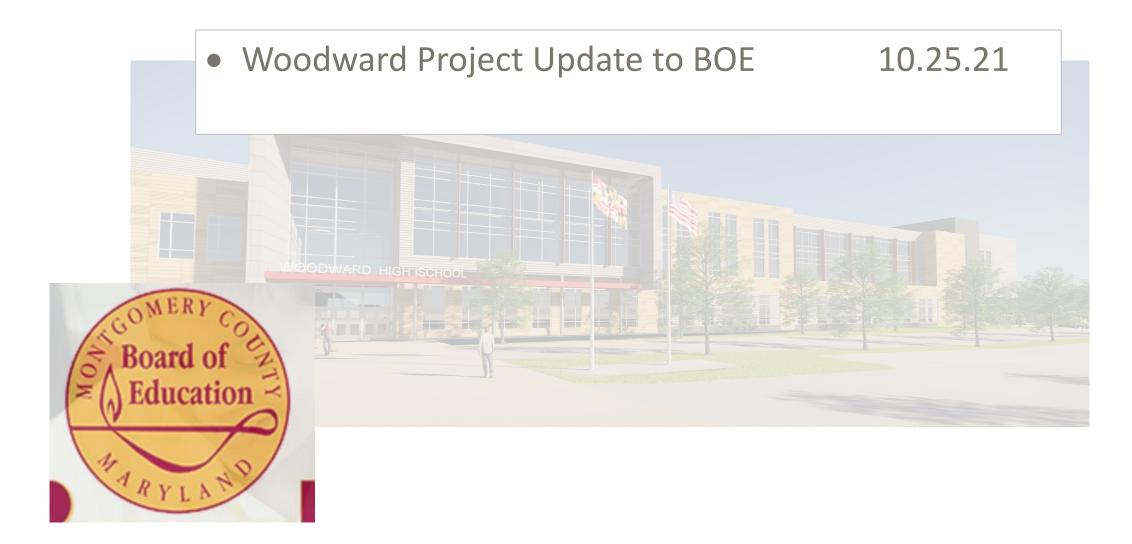


Schedule





Next Steps...





Phase 2 Building Site Options from Work Session No. 1: Summary









What we heard: Community Priorities...

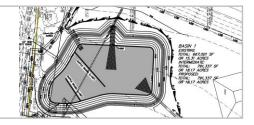
Parity of facilities with other MCPS high schools and WJ



Access to site amenities/fields and location and size of grandstands

Stormwater Management

Open communication
Flexible, on-going problem-solving



Tree conservation

Reforestation

Minimize impact on Edson Lane



- Sound + noise control at neighboring properties
- **Cost impact** of site plan options

Site Amenities: Educational Specifications

Provided in Phase II:

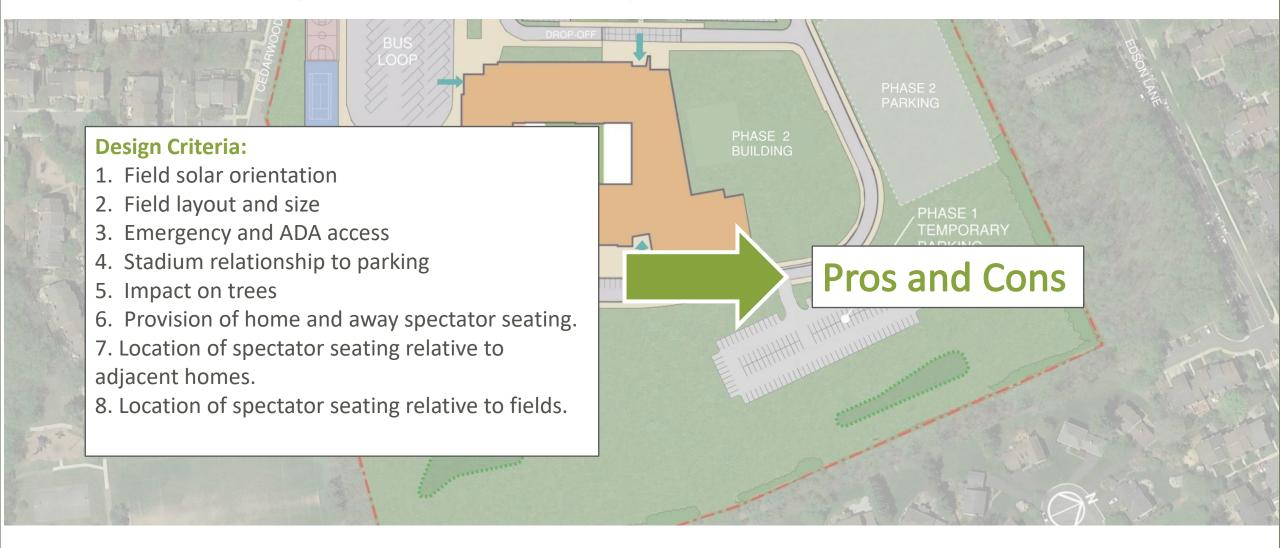
- <u>Stadium Field</u> accommodate soccer, field hockey, and football, benches, goals, goal posts, water fountain, spectator seating -2000 home/750 visitors (2000 total seats provided), stadium lights
- <u>Track</u> 8 lanes, straightaway, shot put, long jump, pole vault, and discus area (with cage)
- Varsity Baseball Field 325' down the line (300' provided per NFSHA), /360' center field (350' provided per NFSHA), backstop, benches, safety fencing, water fountain, seating for 50 spectators on each side
- <u>Varsity Softball Field</u> 250' radius, (225' provided per NFHSA) backstop, benches, safety fencing, water fountain, seating for 50 spectators on each side.
- <u>Outdoor Concession Stand/Press Box</u> press box for 10 people min, concession stand, Restrooms, ticket booth, storage closet
- Scoreboard
- Storage Shed hose bib, rolling gate

Provided in Phase I:

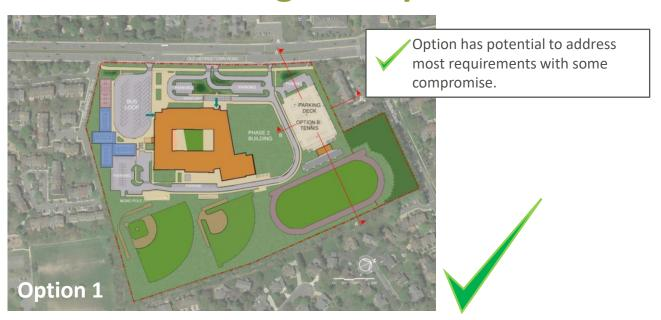
- <u>Tennis Courts</u> 8 courts (4 provided), 10' fencing, rebound wall
- Basketball Courts 4 courts (1 ½ provided)



Phase 2 Building Site Options: Design Criteria



Phase 2 Building Site Options Work Session No. 1: Assessment









Phase 2 Building Site Option 1:

Pros

Field solar orientation is optimal
Field layout is optimal
Fields have good emergency and ADA access
Stadium is close to parking
Spectator seating is located away from
property line.

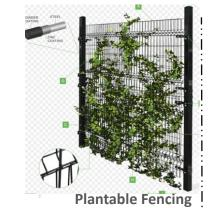
Cons

Option eliminates trees on the Edson Lane property

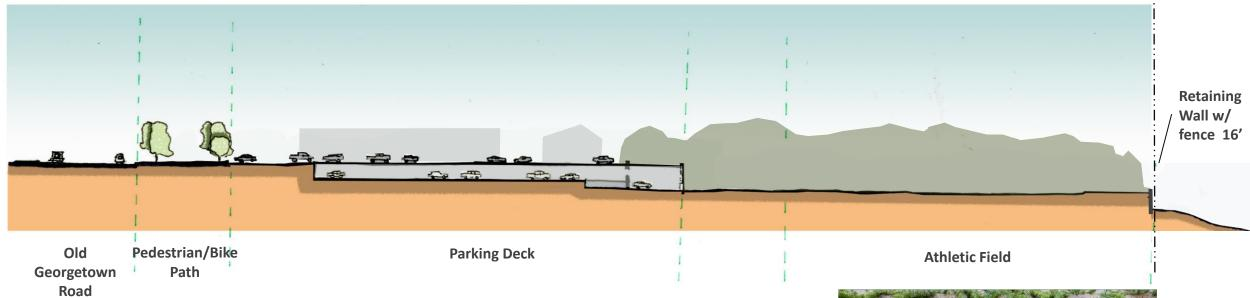
Option provides only combined visitor and home spectator seating.



Typical Site Section (AA):



roperty Lir



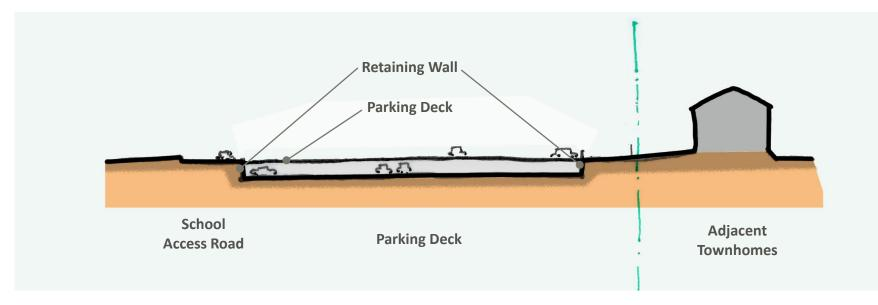
Site Section



Site Section BB: Elevated Parking Deck

Property Line











Phase 2 Building Site Option 3:

Pros

Field solar orientation is optimal
Stadium is close to parking
Option only impacts trees on southern edge
of Edson Lane property
Spectator seating is located away from
property line.

Cons

Field layout is not optimal (softball)

Emergency Access and/or ADA access is

difficult (stadium)

Option provides only combined visitor and home spectator seating.



Phase 2 Building Site Option 3A:

Pros

Field solar orientation is optimal
Field layout is optimal
Fields have good emergency and ADA access
Stadium is close to parking
Spectator seating is located away from
property line.

Grandstand/spectator seating is centered on field.

Cons

Option eliminates trees on the Edson Lane property

Option provides only combined visitor and home spectator seating.



Phase 2 Building Site Option 4:

Pros

Fields have good emergency and ADA access Option only impacts trees on southern edge of Edson Lane property

Option provides separate seating for home and visitor spectators.

Grandstand/spectator seating is centered on field.

Cons

Field solar orientation is not optimal Fields overlap: simultaneous games and/or practice are not possible, baseball field is smaller than other options.

Stadium is not close to parking Spectator seating is close to adjacent residences.



QUESTIONS? Thank you!