Introduction to ParentVUE Webinar

Welcome to the new MCPS Parent Portal



Agenda

- Learn how parents create/activate a ParentVUE account
- Hear about the types of information available in ParentVue
- Learn how to connect to myMCPS Classroom and other online resources in ParentVUE
- Receive support guides for using ParentVUE

ParentVUE

Account Activation

How do I activate my new ParentVUE account?

ParentVUE Activation Letter

Starting Friday evening, ParentVUE activation letters will be sent out by mail and email to the home address or email on record for any parent that has:

- Custody
- Contact Allowed
- Education Rights



ParentVUE

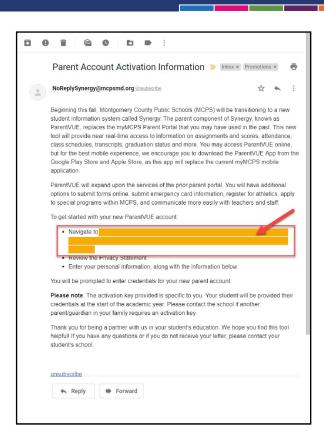
Account Activation

How do l activate my account if l receive an email?

Email Step 1:

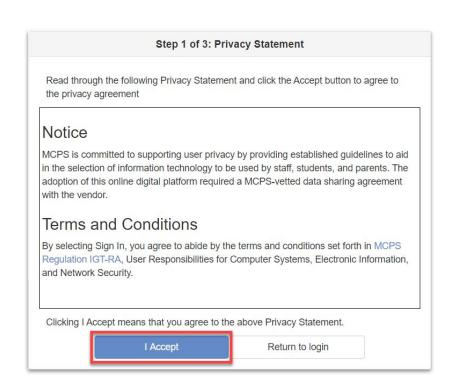
Click on the unique link provided in the email.

Please note: The activation link provided is specific to you and includes the activation key necessary for activating your account



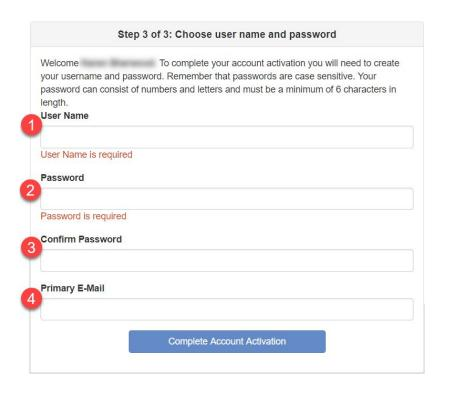
Email Step 2

Review the **Privacy Statement** and click "**I Accept**"




Email Step 3

Enter a User Name,
Password, and Primary
E-Mail and click
"Complete Account
Activation"



Welcome to ParentVUE



ParentVUE

Account Activation

How do I activate my account if I receive a mailer from the Post Office?

Mailer Step 1:


Navigate to <u>md-mcps-psv.edupoint.com</u> and select "I am a parent"



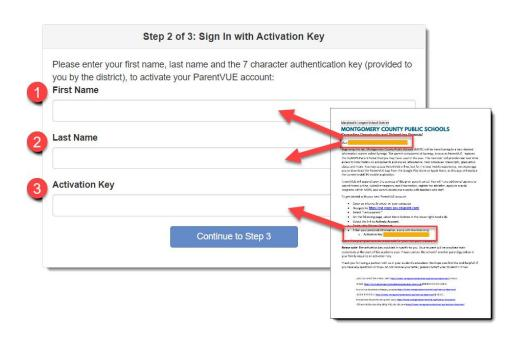
In the lower right hand corner of the login page, click "More Options" and then select "Activate Account"



Review the **Privacy Statement** and click "**I Accept**"

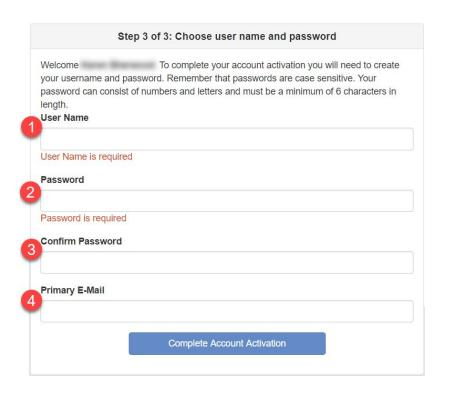


Enter your First Name,
Last Name and the
Activation Key exactly as
they appear in your
account activation letter,
then click "Continue to
Step 3"




*NOTE: Your first name, last name, and activation key must be entered exactly as they appear on the letter or you will not be able to activate your account.

Enter a User Name,
Password, and Primary
E-Mail and click
"Complete Account
Activation"



Welcome to ParentVUE

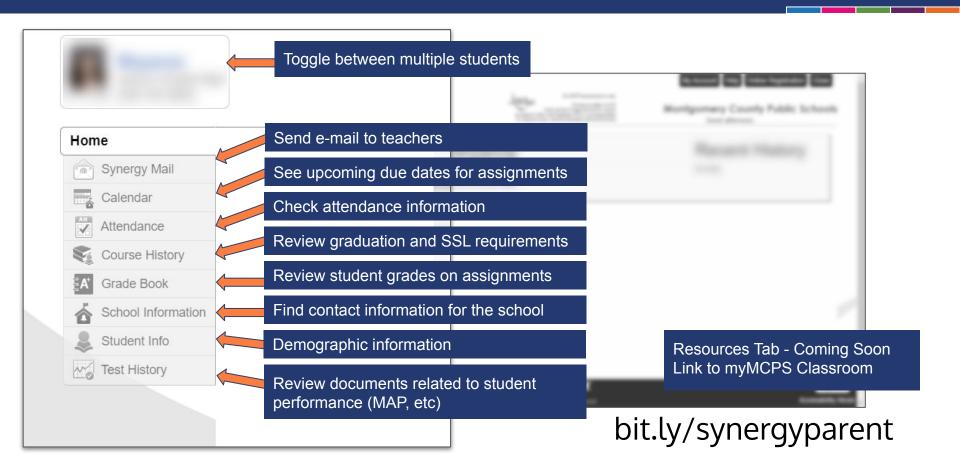


ParentVUE

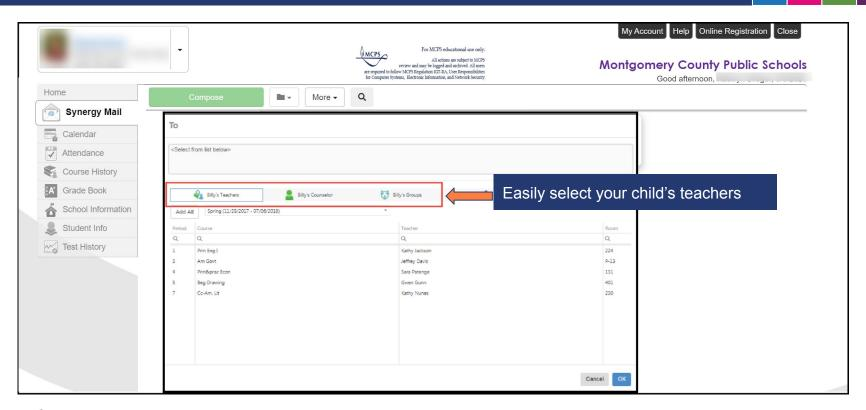
Navigation

What kind of information can I access in ParentVUE?

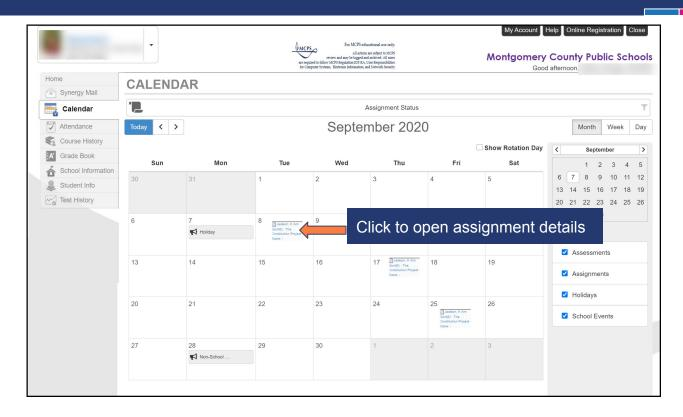
ParentVUE Dashboard Overview



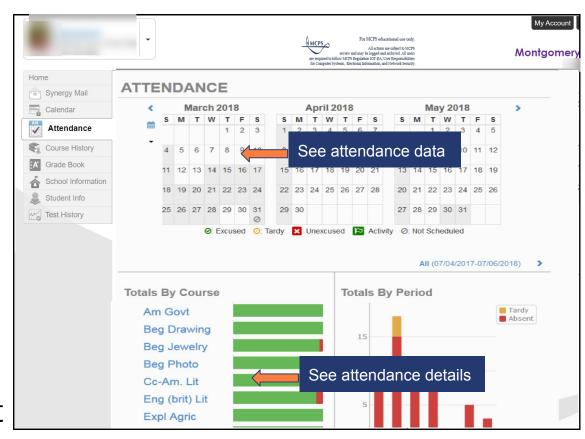
Synergy Mail



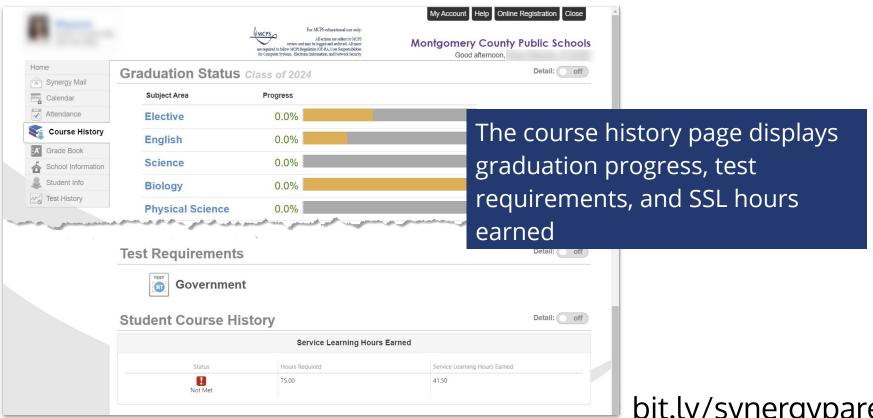
Calendar



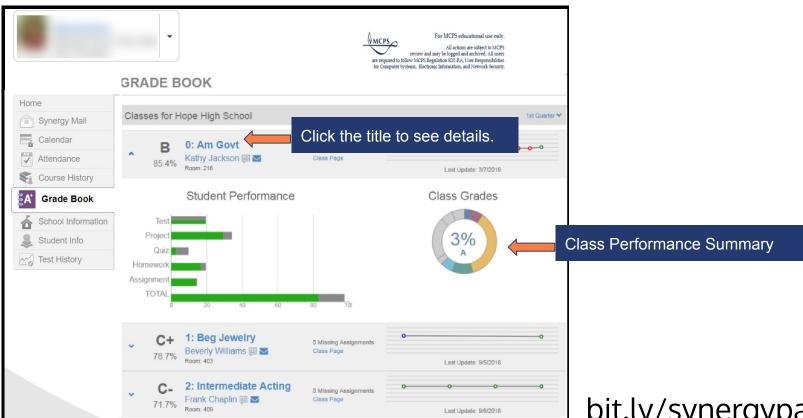
Attendance



Course History



Grade Book



Coming Soon

A "Parent Resource" tab will soon be added to the the navigation menu of ParentVUE. This is where parents will be able to log into other resources such as myMCPS Classroom.



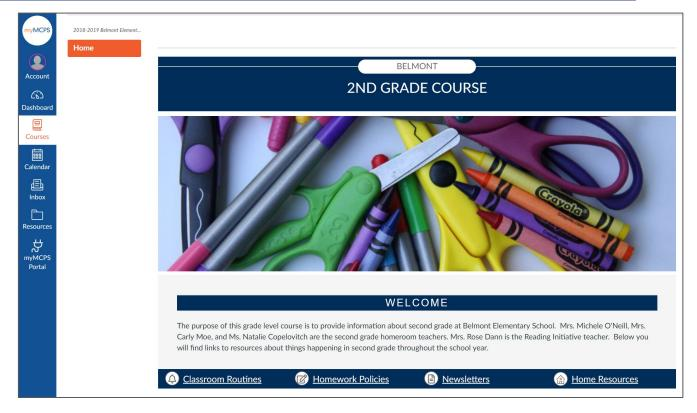


myMCPS Classroom

- Teachers and school leaders can share announcements, calendars, homework, assignments, and resources through myMCPS Classroom courses.
- Parents have "Observer" access to myMCPS Classroom via the ParentVUE



Sample myMCPS Classroom Course



ParentVUE

Resources

Resources

- ParentVUE Login
- Activation Guide for Mailer | Activation Guide for Email
- ParentVUE Support Guide
- Support Website
- Download the ParentVUE/StudentVUE mobile app
 - iTunes: <u>ParentVUE</u> | <u>StudentVUE</u>
 - Google: <u>ParentVUE</u> | <u>StudentVUE</u>
- Webinar Schedule
- Parent Support Contacts
 - o 240-740-7020
 - communitytechsupport@mcpsmd.org

